

GENERAL PRACTICE ALERT STATE SITREP | 31.01.2025

LANCASHIRE & CUMBRIA DATA

GPAS STATUS

OPEL

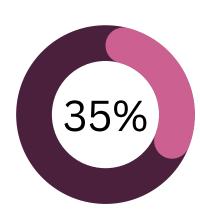
OPEL CONVERSION

2

CLINICAL ACTIVITY

30/1000

RETURN RATE



44%

42%

47%

41%

IMPORTANT FIGURES

367,340

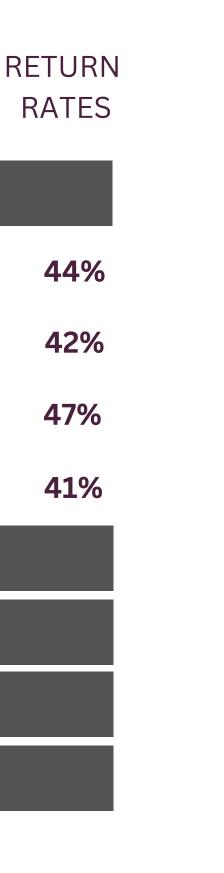
MIN NUMBER OF PATIENTS COVERED BY AMBER + PRACTICES (1)

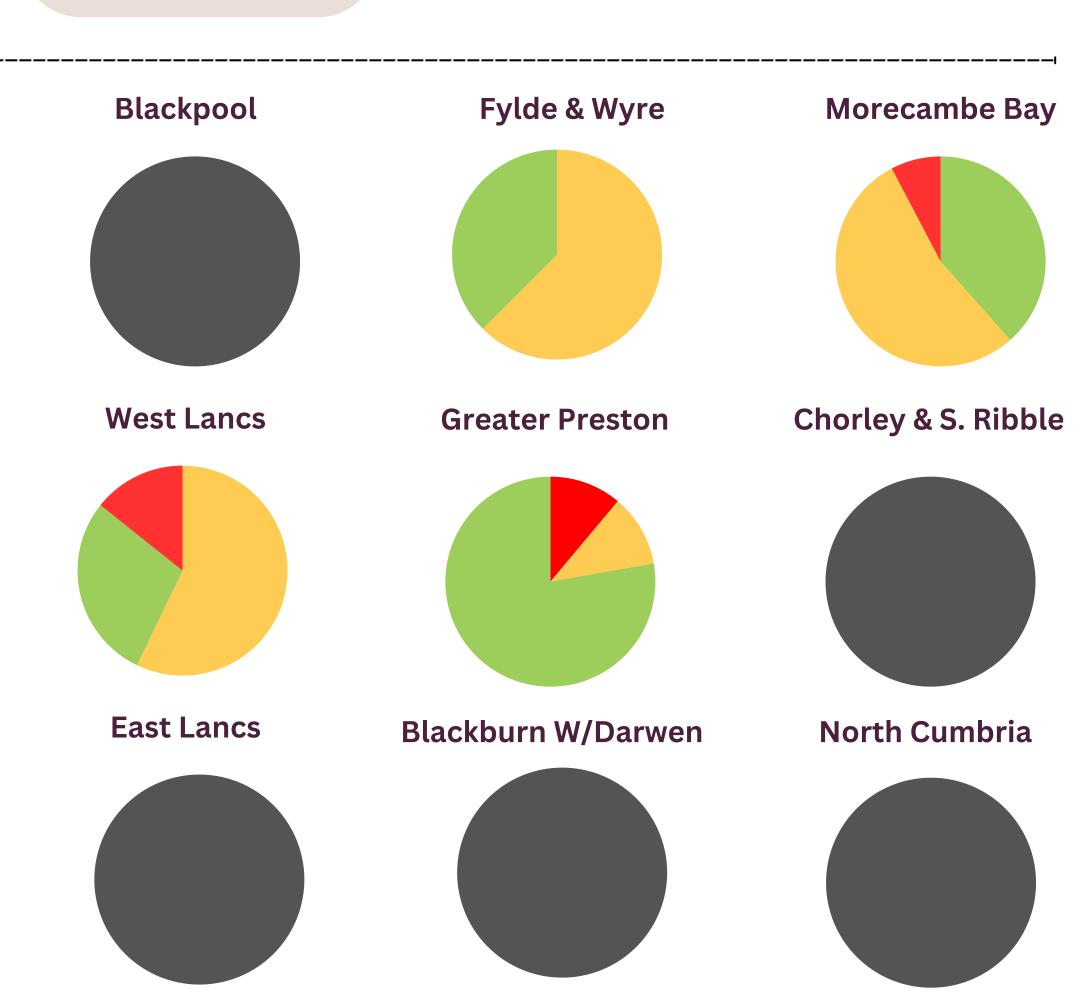
342,402

INDICATIVE NUMBER OF PATIENT CONTACTS IN GENERAL PRACTICE THIS WEEK (2)

LOCALITY DATA

GPAS OPEL CLINICAL **STATUS ACTIVITY STATUS Insufficient responses** Blackpool Fylde & Wyre 3 38/1000 Morecambe Bay 3 26/1000 West Lancs 3 34/1000 **Greater Preston** 43/1000 Chorley & S. Ribble **Insufficient responses** East Lancs **Insufficient responses** Blackburn W/Darwen **Insufficient responses** North Cumbria **Insufficient responses**





A SELECTION OF THIS WEEK'S PRACTICE COMMENTS

Alert status resumed back to amber from black due to storm on 24/01/25, when all power failed leaving practice without heating, light and access to vital care support systems. ICB agreed early closure. Normal hours resumed on next open day of 27/01/25.

We are currently coping 3 non clinical vacancies on top of staff sickness as well as clinical absences using external support staff but at a minimum due to cost implications. As always working at capacity - staff off sick, usual issues with IT running very slowly

GPAS CHANGE SINCE LAST SITREP A QUICK GUIDE TO THE GPAS STATES Last This Trend Note **SITREP** Week Practice will fail within one month. Urgent system **BLACK** intervention required. Blackpool Fylde & Wyre Sustainable in the short term. Needs system RED Morecambe Bay support. West Lancs Sustainable in the medium term (6 months max). **Greater Preston AMBER** Probably needs system support. Chorley & S. Ribble East Lancs **GREEN** Fully Sustainable. Blackburn W/Darwen North Cumbria Insufficient responses

LMC NOTE:

Please continue to share your data with us so that we can ensure the system is aware of any capacity and demand concerns pertaining to General Practice.

⁽¹⁾ This figure is accurate and is the sum of the list sizes submitting from those Practices registering as amber, Red and Black

⁽²⁾ This figure is approximate and calculated by using the clinical activity figure for Lancashire & Cumbria multiplied by 5